# **\* ISG** Executive Insights

An Integrated Data Services Platform

## Marketplace Challenges



In today's sourcing environment, to manage your suppliers effectively, you need comprehensive intelligent insights and greater risk visibility.

**Insights such as:** 

What is the financial health of your suppliers and their subcontractors?

Do the supplier agreements have terms and conditions that adequately protect your business?

Are your suppliers aligned with your views and positions on environment, social and governance (ESG)?

How effectively are your suppliers contributing to your critical projects?

# What is ISG Executive Insights™?

# An integrated data analytics platform

It addresses the challenges of supplier data proliferation and visibility fragmentation and gives you the control and insights you need to manage provider relationships, risk and compliance.

## End-to-end Visibility of your Supplier Ecosystem



## Why ISG Executive Insights™

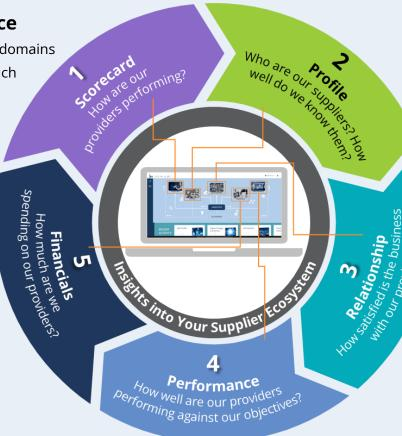
5 Core Pillars of ISG Executive Insights™

#### **Real-Time Insights on Provider Performance**

- Performance indicators across key performance and risk domains
- External indicators such as ESG and internal indicators such as governance performance
- Various sorting, filtering and weighing functions
- Current and historic insights

#### **Evaluate Spend vs. Value Delivered**

- Understand spend by supplier, region and year
- Use ready-to- use templates or APIs to bring in data from your financial systems
- Evaluate your portfolio of spend by business unit or cost center
- Request market price comparison of your contracts



### Comprehensive Profile Composition and Risk Parameters

- Profile details **customized** to your organization, including public information, SOW and KPIs
- **Provider risk parameters** including details on their financial health, cybersecurity and environmental policies
- Comprehensive multidimensional view on providers' location, news feeds, contacts and so on

#### Greater Visibility into Provider Relationships

- Avail ISG's Proprietary CSAT survey with comparative analysis and trending info
- Evaluate suppliers' alignment with business needs

#### Assess Performance across multiple dimensions

- KPI Assessment at a macro and micro level
- Normalized data parameters and business rules built in to provide instant heat maps and trending analysis



### 1. Scorecard

### **İSG** Executive Insights<sup>\*</sup>

🕄 CONTACT US 🛛 💄 🗸

									SCOR	ECARD								
	A - Excellent					B - Good /	Accepted						D - Poor		F - Failure / Rejected			
$\sim$		Supplier	Tier	Category	Provider	Overall	Financial		Environment	Social	Governance	Inherent	Residual	Business	Governance	SUPPLIER		
					Profile		Health	Health	al (ESG)	(ESG)	(ESG)	Risk	Risk	CSAT	Performance	All	$\sim$	
		Provider 1	Tier 1	ITO	P	A	A	A	A	в	A	в	A	в	В	TIER		
		Provider 2	Tier 2	Cloud		A	A	B	B	0	B	B	A	B	B	All	$\sim$	
		Provider 3	Tier 1	ITO	Q	_	_	_	_		_	-	-	-	_	CATEGORY		
			iler i	110	0	A	A	A	A	В	A	A	A	A	<b>(</b>	All	$\sim$	
		Provider 4	Tier 1	ITO		в	A	в	в	в	в	в	A	A	В			
		Provider 5	Tier 1	BPO		в	A	в	в	в	в	в	A	в	в			
		Provider 6	Tier 1	ITO		в	A	в	в	0	в		A	D	в			
		Provider 7	Tier 2	Cloud		В	A	в	в	0	в	<b>C</b>	A	в	в			
		Provider 8	Tier 2	Cloud		в	A	A	в	в	в	В	в	A	C			
		Provider 9	Tier 2	Telecom		A	A	в	A	В	A	В	A	A	в			
		Provider 10	Tier 1	BPO		A	A	в	в	C	в	в	A	A	в			



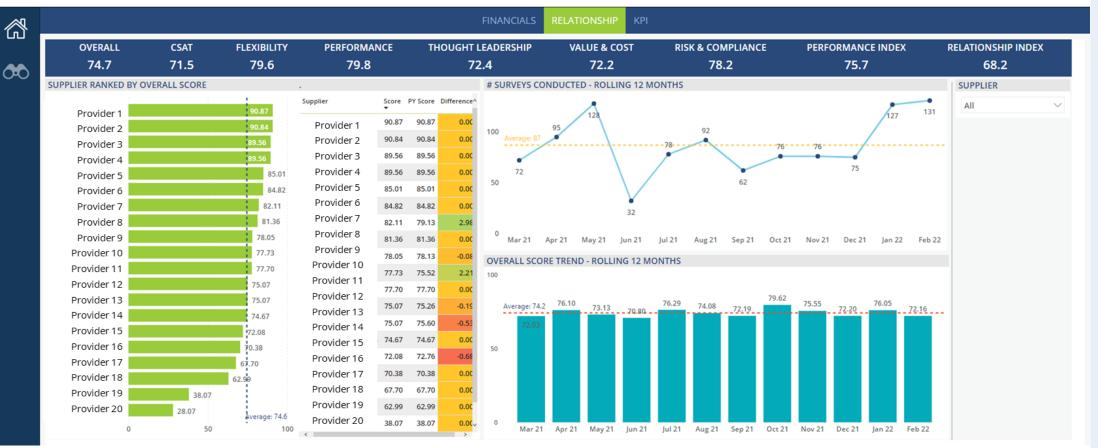
### 2. Profile

Company	/ XYZ	A global	About (i) bal leader in ing, technology		ual Revenue 15.11b		unded 967	Headquarters Paris, France	Nu	mber of Employees 212.8k	Business Entity Type Public			
		Date 1 2020									Renewal Deadline 2 Aug 2023	End Date 29 Jan 2024		
Commercial Commitments							Today 19 months to re	enewal						
	Notificati 2 Aug		Auto Renewa Yes		a <b>ct Term</b> months	ACV \$1m	TCV \$ 4m							
Key Performan			Outside		Outside			Inside	Inside		Inside	Inside A		
nd Risk Indicat	Overall				ersecurity Health	Compliance (ESG)	Sustainability (ESG)	Inherent Risk	Residual Risk	Diversity, Equit Inclusion (DEI		Governance Performance		
			A - Exce	llent	B - Good	C - Acceptabl	e D - Poor	F - Failure						
News Feeds	Contracts	KPIs	Meetings	Issues	Actions	Locations								
Date		Contra	act		Me	eting	Chair	Re	gion	Attendees		Notes		
4 Feb 2022					Monthly Pe	erformance Review	Ivana Long	ι	JSA					
4 Jan 2022					Monthly Pe	erformance Review	Ivana Long	ι	JSA M	Molly Bloom, Iolly Carter, Nick Carraway				

### 3. Relationship

#### **İSG** Executive Insights<sup>•</sup>

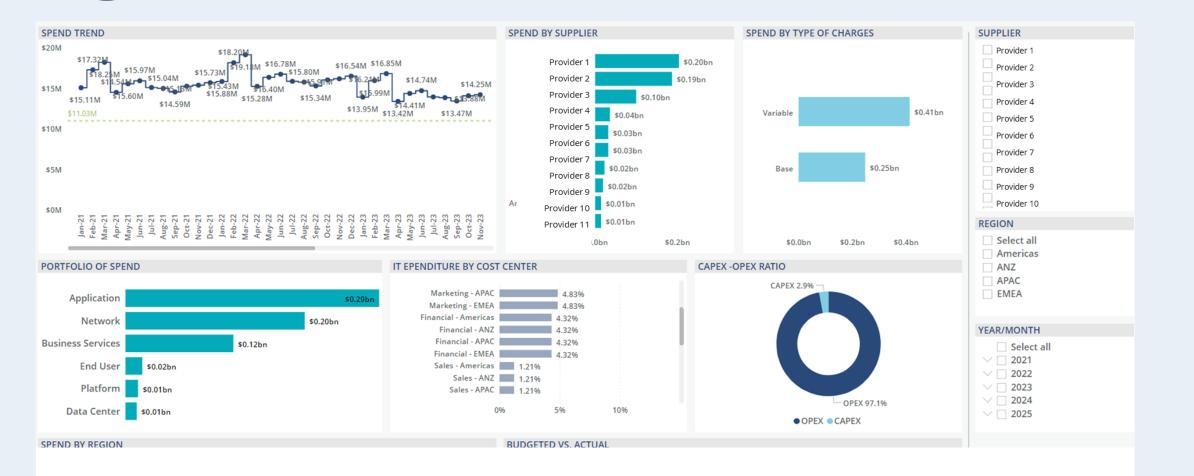
😮 CONTACT US



## 4. Performance

						FINAN	CIALS	RELAT	IONSHI	P KF	1										
PI METRIC	REPORT																			1	SUPPLIER
KPI ID	KPI Cluster	KPI Name	KPI Region	Supplier Name	Expecte d	Minimu m	Jan-22	Dec- 21	Nov- 21	Oct- 21	Sep- 21	Aug- 21	Jul- 21	Jun- 21	May- 21	Apr- 21	Mar- 21	Feb- 21	Jan- 21	^	All 🗸
KPI0001	Contract	Contract Compliance	ANZ		100%	95%	78%	84%	98%	78%	90%	95%	94%	90%	95%	100%	85%	90%	90%		YEAR
	Management			Provider 1	100%	95%	78%	84%	98%	78%	90%	95%	94%	90%	95%	100%	85%	90%	90%		All $\checkmark$
				Provider 2	100%	95%	78%	84%	98%	78%	90%	95%	94%	90%	95%	100%	85%	90%	90%		QUARTER
				Provider 3	100%	95%	78%	84%	98%	78%	90%	95%	94%	90%	95%	100%	85%	90%	90%	11	All 🗸
			APAC	Provider 4 Provider 5	100%	95%	100%	100%	100%	100%	100%	100%	100 %	85%	85%	85%	85%	100%	95% 95%		MONTH
				Provider 6 Provider 7 Provider 8	100%	95%	100%	100%	98%	98%	100%	100%	100	85%	95%	100%	100%	100%			
					100%	95%	100%	100%	98%	98%	100%	100%	% 100	85%	95%	100%	100%	100%			
								4000	4000				%								KPI NAME
					100%	95%	100%	100%	100%	100%	100%	100%	100 %	85%	85%	85%	85%	100%	100%		All
				Provider 11	100%	95%	100%	100%	98%	98%	100%	100%	100 %	85%	95%	100%	100%	100%	95%		KPI ID
				Provider 12 Provider 13 Provider 14	100%	95%	100%	100%	100%	100%	100%	100%	100	85%	85%	85%	85%	100%	100%		
					100%	95%	100%	100%	98%	98%	100%	100%	% 100	85%	95%	100%	100%	100%	95%		
				Provider 15									%								All
				Provider 15 Provider 17 Provider 18 Provider 19	100%	95%	100%	100%	98%	98%	100%	100%	100 %	85%	95%	100%	100%	100%	95%		Color Code
					100%	95%	100%	100%	98%	98%	100%	100%	100	85%	95%	100%	100%	100%	95%		>=Exp Target
													%								< Min Target
					100%	95%	100%	100%	98%	98%	100%	100%	100 %	85%	95%	100%	100%	100%	95%		<exp> Min Target</exp>
			EMEA	Provider 20	100%	95%	100%	100%	100%	100%	100%	100%	100	85%	85%	85%	100%	100%	100%	~	No Data

### 5. Financials



End-to-end visibility of your supplier ecosystem.

Built-in market intelligence on several critical parameters.

## ISG Executive Insights™ Delivers



Easy-to-ingest internal data feeds from your
environment through uploads or APIs.



Supplier value optimization.

Preventing and mitigating third-party risks.



Effective provider selection and rationalization.

## ISG Executive Insights™ Team

Request for your complimentary demo



#### **Rekha Acharya** Senior Director, ISG Rekha.Acharya@isg-one.com



David England Director, ISG David.England@isg-one.com

# \* ISG<sup>®</sup>

ISG (Information Services Group) (Nasdaq: III) is a leading global technology research and advisory firm. A trusted business partner to more than 800 clients, including more than 75 of the world's top 100 enterprises, ISG is committed to helping corporations, public sector organizations, and service and technology providers achieve operational excellence and faster growth. The firm specializes in digital transformation services, including automation, cloud and data analytics; sourcing advisory; managed governance and risk services; network carrier services; strategy and operations design; change management; market intelligence and technology research and analysis. Founded in 2006, and based in Stamford, Conn., ISG employs more than 1,300 digital-ready professionals operating in more than 20 countries—a global team known for its innovative thinking, market influence, deep industry and technology expertise, and world-class research and analytical capabilities based on the industry's most comprehensive marketplace data.

#### www.isg-one.com

